

ABB DRIVES AND MOTORS

Compression at maximum efficiency with stationary compressors



Compression at maximum efficiency with stationary compressors

Table of contents

04 -05	Compression at maximum efficiency
06 -07	Air compressors
08 -09	Ammonium compressors
10 -11	ABB offering for compressor applications
12 -13	All-compatible drives for compressors
14 -15	Programming tools
16	Motor control and energy efficiency guaranteed
17	Any motor in any compressor application
18 -21	Services to match your needs

Smooth startup. High pressure control. Energy savings. Everything counts.


Compressors play an important role in manufacturing, from powering pneumatic tools on production lines to machines in the process industry. Our automation offering improves reliability and gives you many advantages in compressor systems.

We can help you best select and size drives to meet your requirements. A wide range of components from one supplier simplifies the ordering process and helps you save time. Easy commissioning helps meet tight research and development schedules for OEM manufacturing.

On most industrial sites, the demand for compressed air or cold production varies according to the time, the day or the season. If a compressor is not able to adjust compression by varying the speed of the motor, the energy bill is unnecessarily high. Variable speed technology can change this.

Our drives help you save energy during consumption under partial loads. The drives will vary the speed of the compressor motor to correspond to the actual demand. They also react quickly to changes in demand, so you do not have to keep higher discharge pressures in reserve to compensate. We offer a wide selection of PLCs, operator panels and low voltage products, such as circuit breakers, that can be easily integrated with all of the ABB components. By working closely together with OEMs, ABB has developed an automation product offering that enables precise, dependable and energy-efficient compressor operation.





Air compressors

Air compressor rooms have one or several parallel-connected stationary compressors. To make sure compressed air is available all the time, the mechanical and electrical quality of the compressor is vital.

One compressor station can include a lot of electrical components, like motors and drives for cooling, condensation water and pumping lubricating oil, as well as dryer and compression elements. Heat and dust together make the compressor environment very demanding for electrical components.

PLCs and operator panels (HMIs): Extreme condition variants for more demanding environments

 PLCs and HMIs with adaptive and IEC 61131-3 programming customized to the precise application needs


Motors for control of compression element and cooling motors inside compressor station

- An extensive selection of cast iron motors ensures the right motor can be found for any type of compressor
- IE4 synchronous reluctance motors (SynRM) and drive packages provide high efficiency without the use of permanent magnets
- Compared to an induction motor the high output SynRM provides more power at the same frame size or the same power with up to two frame sizes smaller motor

Our variable speed drives quickly react to discharge pressure differences and have the torque control needed to keep the pressure stable, from high-torque demands at startup to continual use.

- With variable speed control, energy savings can be achieved through lower consumption at partial loads
- With hexagonal motor control, you are able to run the motor similarly to a direct online motor, without heating the motor over nominal ratings
- The drive's direct torque control (DTC) or vector control ensures accurate pressure control for your compressors
- Our drives support virtually any type of motor, including high speed motors
- With integrated safe torque off (STO) for machinery safety as a standard, you are able to achieve the SIL 3 safety level for the compressor and leave the main contactor off
- Flange mounting is an option for the drive for better thermal management

AIR COMPRESSORS




Ammonium compressors

In an ammonium compressor cooling system, liquid loops are responsible for regulating the temperature. To accomplish this, a number of applications must work together: compressor, condenser, evaporator, chiller and pumps. All of these must operate motors as efficiently and simply as possible.

Cooling tower

- Reducing the rate of condenser water flow can keep the spray nozzles from covering the fill and cause problems for the chiller
- The pump speed can be controlled to maintain a constant flow as the strainer loads
- The drive can also indicate when the strainer needs to be cleaned
- Fan speed can be adjusted according to incoming water temperature
- The drive can be programmed to control bypass valves for water flow



Pumping station

You can save energy over traditional throttling valves by controlling your pumps with variable speed drives. As well as saving energy, you will benefit from various extra functions like:

- Return water temperature control
- De-icing control for heating
- Stall heating for motor insulation
- Belt and bearing maintenance notifications
- Reduction of mechanical stress and reduced need for make-up water

Compressor

ABB drives are suitable to run all kind of compressor and motor types used for compressing ammonium. Even high speed motors are supported. By using the drive's internal programmability, interlockings between different functions can be built according to process needs.

Cooling circuit

Variable speed drives can be useful in such a system to:

- Set the primary flow for the desired flow according to the temperature difference without closing the throttling valve
- Work with a flow meter to maintain constant flow in the chiller



ABB offering for compressor applications



ABB's programmable logic controllers (PLCs) and control panels

PLCs to control cooling compressor stations

Efficiency and performance are the result of accurate and advanced control. ABB supplies a full range of low voltage control products to safely start, protect and control compressors. The AC500, AC500-eCo, AC500-S and AC500-XC scalable PLC ranges provide solutions for small, medium and high-end applications.

- Our AC500 PLC platform offers different performance levels and is the ideal choice for high availability, extreme environments, condition monitoring, motion control or safety solutions.
- Our AC500 PLC platform offers interoperability and compatibility in hardware and software, from compact PLCs up to high-end and safety PLCs.

Control panels on the compressor door

The CP600-eCo, CP600 and CP600-Pro control panels offer a wide range of features and functionalities for maximum operability.

ABB control panels are distinguished by their robustness and easy usability, providing all the relevant information from production plants and machines at a single touch.

Engineering suite

Automation Builder connects the engineering tools for PLC, safety, control panels, SCADA, drives and motion. Automation Builder combines the tools required for configuring, programming, debugging and maintaining automation projects from one common intuitive interface.

For more information, visit abb.com/plc



All-compatible drives portfolio

The all-compatible drives share the same architecture; software platform, tools, user interfaces and options. Yet, there is an optimal drive for everything, from the smallest water pump to the biggest cement kiln, and everything in between. For compressors, there is a wide variety of drives to match your needs.

When used with air compressors, the drives reduce energy consumption, air consumption and leakage, and provide improved pressure control. Refrigeration compressors used with drives can achieve high total efficiency, even at reduced load, and energy-efficient capacity control. In refrigeration screw compressors, smooth capacity control enables precise regulation of the refrigeration temperature.

For more information, visit abb.com/drives

Retrofitting for compressor stations

ABB drives can be used for retrofitting air and cooling compressors. If existing compressor controller cannot be updated, then the ABB programming tools can help to add extra control functions in the compressor system. Also fieldbus communication interfaces can be customized to better match with the existing automation system. Direct torque control (DTC) or vector control provides sufficient accuracy to run the compressor according to torque without PID pressure sensor feedback.

All-compatible drives for compressors

Benefits for your application

ABB all-compatible drives are suitable for many different compressor applications: stationary air compressors, cooling compressors, vacuum compressors, hermetic cooling compressors, and many more.

Feature	ACS380	ACS580	ACS880		
	Adaptable performance and flexibility for small power compressors	Effortless and efficient drive control for wide range of compressor applications	Flexibility and high performance for all compressor applications		
All-compatible offering with wide voltage and power ranges	The all-compatible offering is suitable for all kind of industrial environments. Same user interface and connectivity tools can be used to connect drives in different sizes and enclosure classes for easy compressor integration. It also enables a quick learning curve to operate equipment because they all share the same software structure.				
1-phase, 200 - 240 V	0.25 - 2.2 kW				
3-phase, 208 - 240 V			0.75 - 75 kW		
3-phase, 380 - 415 V			0.75 - 1,400 kW		
3-phase, 380 - 480 V (ACS880 up to 500 V)	0.25 - 22 kW	0.75 - 500 kW	0.75 - 1,600 kW		
3-phase, 525 - 690 V			5.5 - 6,000 kW		
Mounting options	ABB drives offering covers several different mounting methods. From this wide offering, it's possible to select the right drive for the right place.				
Enclosure	Drive module (IP20)	Wall-mounted (IP21 or IP55) Drive module (IP00 or IP20) Cabinet-built (IP21, IP42 or IP54)	Wall-mounted (IP21 or IP55) Drive module (IP00 or IP20) Cabinet-built (IP22, IP42 or IP54)		
Side-by-side mounting	Х	x	х		
Flange mounting		x (up to 250 kW)	x (up to 630 kW)		
Horizontal mounting		x	х		
Marine certifications available			Marine type approval + possibility for product certification		
Firmware and programmability	The basic drive features fulfil the standard compressor requirements, and if more sophisticated functions are needed, adaptive programming and IEC-61131-1-3 programming tools can be used for seamless drive integration with existing and new systems.				
Basic compressor control features	х	×	x		
Stall protection	Х	x	х		
Configurable functions to supervise pressure and temperature	x	X	x		
Motor temperature monitoring	Х	x	x		
Different parameter access levels	Х	x	х		
Direct PTC/Pt100 sensor connectivity	Х	x	х		
Flying start to catch the rotating motor	Х	x	x		
Adaptive programming	Х	×	Х		
Motor preheating		×	Х		
IEC61131-1-3 programming			х		
PFC for multicompressors	PFC control guarantees wider air volume supply by switching on and off parallel compressor stations based on the need.				
PFC		×			
Primary setting menu for easy commissioning for PFC multicompressors		x			

Feature	ACS380	ACS580	ACS880		
	Adaptable performance and flexibility for small power compressors	Effortless and efficient drive control for wide range of compressor applications	Flexibility and high performance for all compressor applications		
Energy efficiency	These features reduce the operation cost by enabling the optimized consumption as well as improved energy efficiency.				
Real-time clock to optimize energy consumption	x (if external assistant panel is used)	х	х		
EnergySave calculator tool	x	Х	x		
PID sleep mode when not in use		Х	x		
Support for IE4-class motors	x	Х	x		
Support for IM, SynRM and PM motors	x	х	х		
Regenerative support			х		
Low harmonic support			x		
Monitoring and maintenance	With the help of these features the users can, for example, prevent overdimensioning of the drive, see if any abnormal situations have occurred, identify the need for preventive maintenance, and easily track faults as well as perform troubleshooting.				
Maintenance counter	x	х	х		
Load curve statistics	x	х	х		
Fault logger	x	х	х		
EnergySave calculator	x	х	х		
Support for different languages	13 languages with an external assistant control panel	21 languages	15 languages		
Motor speed/frequency control	Advanced motor control enables high starting torque and thus minimizes the need for overdimensioning the motor. This further reduces the investment cost as smaller motor can be used. In addition, hexagonal flux control mode reduces the heat losses, leading higher efficiency.				
Scalar and vector control support	×	Х			
Scalar and direct torque control (DTC) support			х		
Hexagonal flux control mode		х	x		
Advanced high speed motor control			Please contact ABB		
Safety	Built-in STO in drives together with additional safety functions enhance application safety, and the ATEX-certified PTC thermistor guarantees safe motor temperatures even in a potentially explosive environment.				
STO function	х	х	Х		
ATEX-certified PTC thermistor connection		х	Х		
Shell ATEX-approved			х		
Customization	ABB all-compatible drives support flexible customization to support brand recognition and user experience.				
Brand labeling	х	х	х		
Customized parameter macros	x	x	x		

Programming tools

Application programming

Adaptive programming

Adaptive programming is a common application programming tool for the ABB all-compatible drives. It is offered as default in the ABB all-compatible drives without licensing. This world-class programming interface takes easy drive adaptation to a new level. The combination of function and sequence blocks enables good flexibility without adding complexity. Adaptive programming offers an easy alternative for simple programming needs.

IEC programming

ABB ACS880 industrial drives can be ordered with the application programming functionality. It allows you to add your own program code to the drive using the ABB Automation Builder programming tool. The programming method and languages are based on the IEC 61131-3 programming standard. ABB Automation Builder is also used for configuring and programming the ABB AC500 PLC family of devices.

With the drive application programming, you can create application-specific features on top of the drive firmware functionality. You can utilize the standard and extension I/O and communication interfaces of the drive along with the appropriate firmware signals. Your program is executed in parallel with the drive control tasks using the same hardware resources.

In addition, you can create your own parameters and events (faults and warnings) that are visible on the ACS-AP-x control panel and in the Drive composer pro/entry commissioning tools.

Tools

- 3AUA0000108087, Drive composer pro DCPT-01, single workstation license
- 3AUA0000145150, Drive composer pro DCPT-01, for 10 workstations
- 3AUA0000145151, Drive composer pro DCPT-01, for 20 workstations
- 3AUA0000108087, Drive composer entry DCET-01, free download from ABB website
- · Automation Builder, for drive IEC programming
- Free 61131-3 engineering for simple PLC solutions

Customization and late configuration

ABB also provides tools to customize the drive user interface and to load all software content efficiently into the drives.

With the Drive Customizer PC tool, machine builders can adapt the user interface to the customer application by defining different access levels and parameter macros. Drive Customizer also includes functionality to modify drive texts and to add a customized drive boot logo. This tool can further be used to package the user interface modifications and IEC application program and adaptive program to one loading package.

For loading the software content into the drives, ABB offers efficient tools for all all-compatible drives. The memory unit copy station is used to efficiently copy software packages to multiple memory units for industrial drives. CCA-01 is used to load software packages into standard and industry-specific drives without a mains supply.

Tools

- 3AXD50000015936, Drive Customizer PC tool DCZT-01
- 3AUA0000131054, ZMU copy station ZMP-01 kit
- 3AXD50000019865, configuration adapter CCA-01

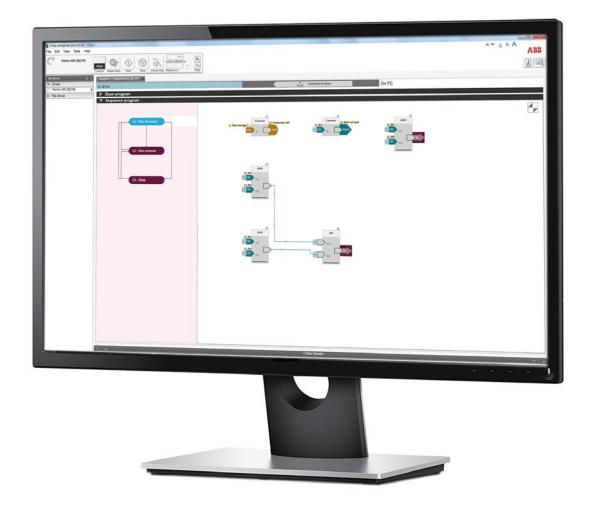
PROGRAMMING TOOLS 15

Adaptive programming example

Solution for compressors

An adaptive program example for a compressor designed by ABB experts provides an easy solution for typical compressor applications.

The example can be used as a template for compressor-specific control or fine-tuning compressor operation without external components in new and retrofit installations.



Motor control and energy efficiency guaranteed

Our drives control any type of AC motor for compressors, including induction, permanent magnet and synchronous reluctance motors.

All ABB drives control, run and support the main types of electric motors in compressor applications, including traditional induction motors, permanent magnet motors and, most recently, the most energy-efficient and compact motor generation – SynRM.


As compressor manufacturers are increasingly asking for packaged solutions, ABB's dedicated drive package teams can propose and provide motor-drive combinations where detailed and committed focus is on a matched, ready-made and optimized, single-source motor-drive solution.

ABB's motor-drive package design, selection and commercialization process always considers and concentrates on the compressor manufacturer's desired needs, whether it is for serial or engineered compressor manufacturing.

ABB drives can offer significant benefits to compressor manufacturers:

- Motor duty cycles, permissible motor temperature rise and insulation class with variable speed drives
- Continuous and short-time motor speed and torque capacity, thermal protection and motor-drive package energy efficiency, among other issues

Synchronous reluctance motors



Any motor in any compressor application



ABB's synchronous reluctance motors

ABB's SynRM packages combine benefits both from ABB motors and drives and enable manufacturers to utilize extremely high efficient drive gear in all kinds of compressors. All in all SynRM means Super Premium efficiency also under partial loads, at low motor running temperatures, precise vibration-free synchronous speed control, reduction in motor size and lower audible motor noise. Verified package statements for SynRM packages help compressor manufacturers to design the very lowest energy consumption for the compressor installation.

ABB's IEC motors

ABB's IEC low voltage motors are suitable for all compressor applications fulfilling all national and international mandatory efficiency and MEPS (Minimum Energy Performance Standard) regulations. Basically, ABB offers two types of standard IEC induction motors: process

performance and general performance motors. Several properties set ABB's process performance motors apart: their efficiency, use of leading-edge technology and virtually limitless options they provide for customization. On the other hand, ABB's general performance motors suit and meet all the basic requirements of most compressor manufacturers with rapid order-to-stock delivery times.

ABB's NEMA motors

ABB's NEMA motors offer the broadest line of energy-efficient motors to meet any application need that compressor manufacturers may have. Designed and built with a focus on reliability and lowest total cost of ownership, these flagship ABB motors meet – and even exceed – all NEMA energy efficiency levels. ABB's NEMA motors are available throughout North America from regional stockists or can be manufactured to fit the most specific compressor application needs in the harshest environments.

Services to match your needs

Your service needs depend on your operation, life cycle of your equipment and business priorities. We have identified our customers' four most common needs and defined service options to satisfy them. What is your choice to keep your drives at peak performance?

Is uptime your priority?

Keep your drives running with precisely planned and executed maintenance.

Example services include:

- ABB Ability Life Cycle Assessment
- Installation and Commissioning
- Spare Parts
- · Preventive Maintenance
- Reconditioning
- ABB Drive Care agreement
- Drive Exchange

Is rapid response a key consideration?

If your drives require immediate action, our global network is at your service.

Example services include:

- · Technical Support
- On-site Repair
- ABB Ability Remote Assistance
- Response time agreements
- Training



Rapid response



Operational efficiency



Drives service

Your choice, your future

The future of your drives depends on the service you choose.

Whatever you choose, it should be a well-informed decision. No guesswork. We have the expertise and experience to help you find and implement the right service for your drive equipment. You can start by asking yourself these two critical questions:

- · Why should my drive be serviced?
- · What would my optimal service options be?

From here, you have our guidance and full support along the course you take, throughout the entire lifetime of your drives.

Need to extend your assets' lifetime?

Maximize your drive's lifetime with our services.

Example services include:

- ABB Ability Life Cycle Assessment
- · Upgrades, Retrofits and Modernization
- Replacement, Disposal and Recycling



Life cycle management

Your choice, your business efficiency

ABB Drive Care agreement lets you focus on your core business. A selection of predefined service options matching your needs provides optimal, more reliable performance, extended drive lifetime and improved cost control. So you can reduce the risk of unplanned downtime and find it easier to budget for maintenance.

We can help you more by knowing where you are! Register your drive at www.abb.com/drivereg

Option code	Description
+P931	ACS880 and ACS580 extension of warranty to 36 months from delivery
+P932	ACS880 and ACS580 extension of warranty to 60 months from delivery

Is performance most critical to your operation?

Get optimal performance out of your machinery and systems.

Example services include:

- · ABB Ability Remote Services
- Engineering and Consulting
- Inspection and Diagnostics
- Upgrades, Retrofits and Modernization
- Workshop Repair
- Tailored services



Performance improvement

A lifetime of peak performance

You're in control of every life cycle phase of your drives. At the heart of drive services is a four-phase product life cycle management model. This model defines the services recommended and available throughout drives lifespan.

Now it's easy for you to see the exact service and maintenance available for your drives.

ABB drives life cycle phases explained: **Active** Classic Limited Obsolete Full range of life cycle services and support Limited range of life cycle Replacement and services and support end-of-life services Product is in Serial production has Product is no Product is no longer active sales and ceased. Product may be available. longer manufacturing available for plant available. extensions, as a spare phase. part or for installed Full range of life cycle Full range of life cycle Limited range of life Replacement and services is available. services is available. cycle services is end-of-life services available. are available. may be available Spare parts availability through upgrade and is limited to available stock.

Keeping you informed

We notify you every step of the way using life cycle status statements and announcements.

Your benefit is clear information about your drives' status and precise services available. It helps you plan the preferred service actions ahead of time and make sure that continuous support is always available.

Step 1

Life Cycle Status Announcement

Provides early information about the upcoming life cycle phase change and how it affects the availability of services.

Step 2

Life Cycle Status Statement

Provides information about the drive's current life cycle status, availability of product and services, life cycle plan and recommended actions.



Notes



For more information, please contact your local ABB representative or visit

abb.com/drives abb.com/motors&generators abb.com/drivespartners abb.com/plc

